

### INVENTORY & OCCUPANCY SECOND QUARTER 2022



#### **CHICAGO**

233.07 MSF

**95.5%** OCCUPANCY

8.78 MSF YTD ABSORPTION

#### **CINCINNATI**

69.86 MSF

**INVENTORY** 

98.2% OCCUPANCY

4.77 MSF

#### **CLEVELAND**

49.85 MSF

**INVENTORY** 

96.6% OCCUPANCY

838K SF YTD ABSORPTION

#### **COLUMBUS**

98.73 MSF

**INVENTORY** 

98.0% OCCUPANCY

3.64 MSF YTD ABSORPTION

#### DALLAS/ FORT WORTH

176.97 MSF

**INVENTORY** 

92.4% OCCUPANCY

9.67 MSF YTD ABSORPTION

#### **INDIANAPOLIS**

130.71 MSF

**INVENTORY** 

95.5% OCCUPANCY

**8.97 MSF**YTD ABSORPTION

#### **KANSAS CITY**

66.57 MSF

**INVENTORY** 

92.6%

OCCUPANCY

4.19 MSF YTD ABSORPTION

#### LOUISVILLE

75.64 MSF

INVENTORY

96.8%

OCCUPANCY

2.12 MSF

YTD ABSORPTION

#### **NASHVILLE**

94.27 MSF

**INVENTORY** 

97.5%

OCCUPANCY

1.58 MSF

YTD ABSORPTION

#### ST. LOUIS

53.84 MSF

**INVENTORY** 

97.5%

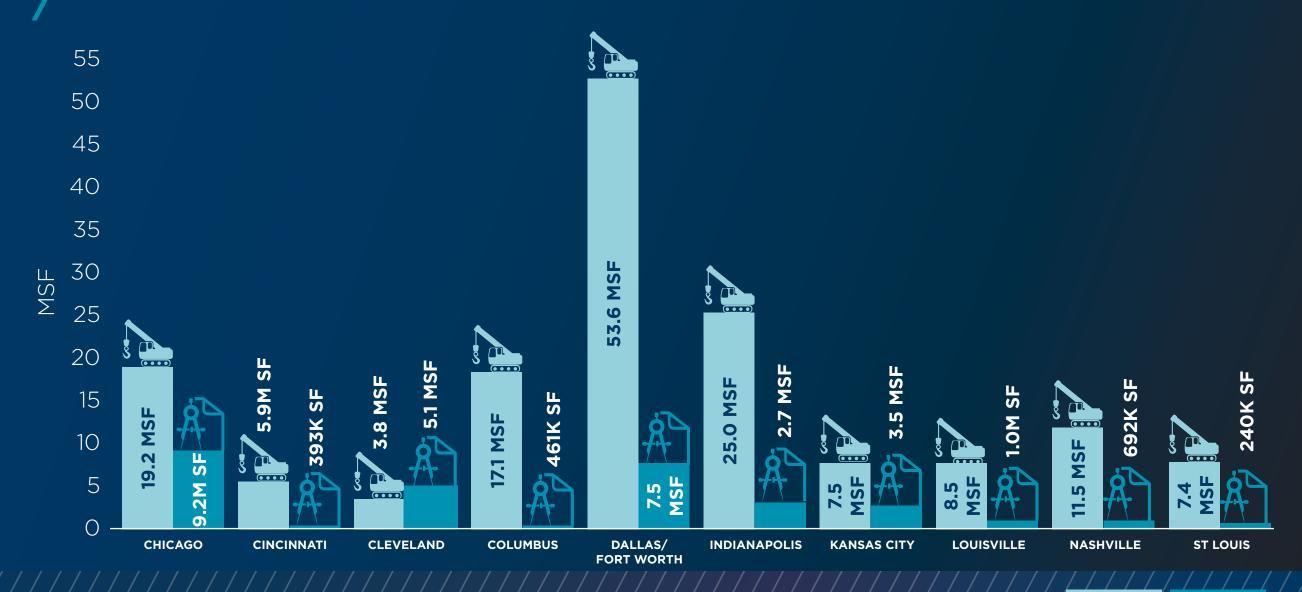
OCCUPANCY

2.18 MSF

YTD ABSORPTION

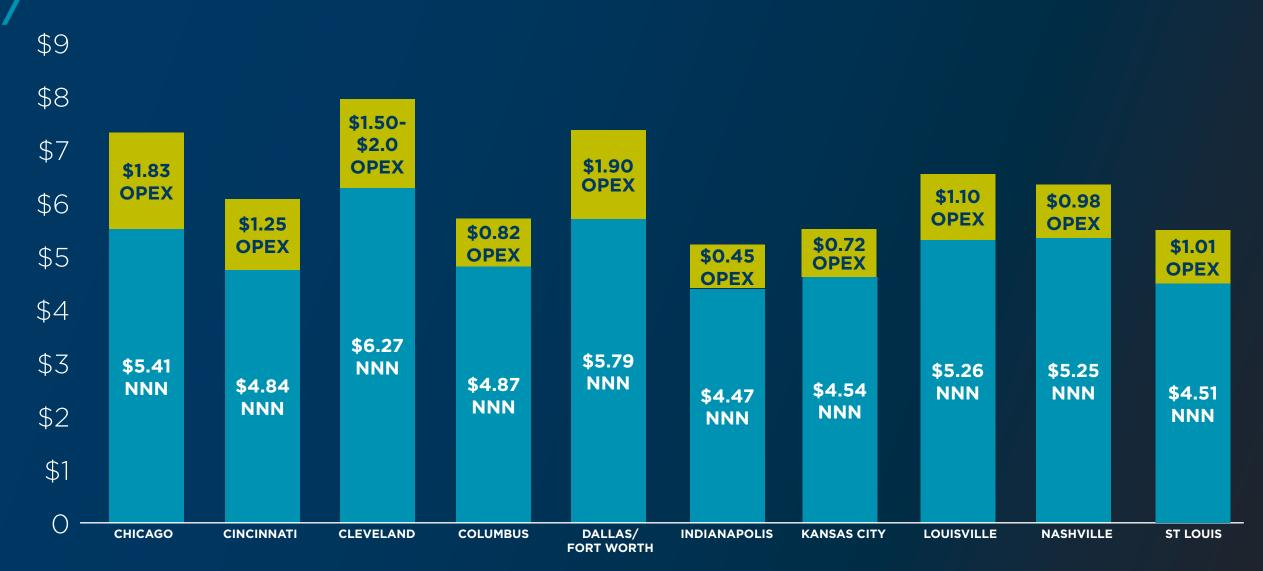
## UNDER CONSTRUCTION SPECULATIVE & BUILD-TO-SUITS





# ASKING RATES TRIPLE NET / OP-EX





### RECENT SALES COMPS MIDWEST REGION





MARKET	CHICAGO	CINCINNATI	CLEVELAND	COLUMBUS	DALLAS/ FORT WORTH	INDIANAPOLIS	KANSAS CITY	LOUISVILLE	NASHVILLE	ST LOUIS
OPPORTUNITY	Lakeview Industrial Park Portfolio	Monroe Logistics Center	1120 West 130th Street	C5 I-70 Logistics Center East	Alliance Gateway 50	8501 W Thompson Rd	4101 NW Helena	5710 Cane Run Road	Park at Myatt	St. Louis Industrial Portfolio
DATE CLOSED	July 2022	June 2022	May 2022	April 2022	June 2022	June 2022	December 2021	June 2022	March 2022	May 2022
PRICE PSF	\$290 Million \$72.00 PSF	\$48.9 Million \$88.00 PSF	\$7.7 Million \$77.00 PSF	\$56.2 Million \$129.00 PSF	\$113.2 Million \$127.00 PSF	\$26.9 Million \$110.00 PSF	\$25.0 Million \$100.00 PSF	\$20.0 Million \$83.00 PSF	\$29.5 Million \$173.00 PSF	\$62.0 Million \$80.53 PSF
CAP RATE	N/A	5.15%	5.8%	4.0%	N/A	4.2%	5.5%	N/A	Forward sale	4.6%
SIZE	3,825,689 SF	553,694 SF	100,301 SF	437,589 SF	1,296,887 SF	244,622 SF	250,000 SF	243,613 SF	171,000 SF	769,871 SF
OCCUPANCY	96%	100%	100%	100%	100%	100%	100%	100%	85%	100%

# MEET OUR TEAM MIDWEST MODERN BULK EXPERTS





CHICAGO JASON WEST, SIOR EXECUTIVE VICE CHAIR jason.west@cushwake.com Direct +1 847 518 3210



CINCINNATI
JEFFREY R. BENDER, SIOR, CCIM
EXECUTIVE VICE CHAIR
jeff.bender@cushwake.com
Direct +1 513 763 3046




CLEVELAND GEORGE J. POFOK, CCIM, SIOR PRINCIPAL gpofok@crescorealestate.com Direct: +1 216 525 1469



COLUMBUS
MICHAEL GUAGENTI, SIOR
DIRECTOR
michael.guagenti@cushwake.com
Direct +1 614 827 1711



DALLAS/FORT WORTH NATHAN ORBIN, SIOR EXECUTIVE MANAGING DIRECTOR nathan.orbin@cushwake.com Direct +1 972 663 9819



INDIANAPOLIS
LUKE J. WESSEL, SIOR
EXECUTIVE DIRECTOR
luke.wessel@cushwake.com
Direct +1 317 639 0471



KANSAS CITY
JOSEPH S. ACCURSO
EXECUTIVE DIRECTOR
joe.accurso@cushwake.com
Direct +1 816 412 0214



LOUISVILLE STEPHAN F. GRAY, SIOR SENIOR DIRECTOR sgray@commercialkentucky.com Direct +1 502 589 5150



NASHVILLE
DAVID P. MCGAHREN, SIOR
EXECUTIVE MANAGING
DIRECTOR
david.mcgahren@cushwake.com
Direct +1 615 301 2810



ST LOUIS ED LAMPITT, SIOR, CCIM EXECUTIVE MANAGING DIRECTOR ed.lampitt@cushwake.com Direct +1 314 746 0383



CHICAGO | CINCINNATI | CLEVELAND | COLUMBUS | DALLAS/FORT WORTH | INDIANAPOLIS | KANSAS CITY | LOUISVILLE | NASHVILLE | ST LOUIS

The Industrial Modern Bulk Distribution product class is defined as Class A Warehouse/Distribution Center buildings with over 200,000 sf of RBA and a minimum clear height of 28'. Storage and distribution space in manufacturing, research & technology, or high-tech buildings is not included. Individual markets have the discretion to remove buildings from the set if the local team believes them to lack modern amenities, access, or infrastructure, or if the age of the building has reached a point where it is no longer in-line with modern developments.